

Teppan Yaki Electric Griddle

Item:
Quantity:
Project:
Approval:
Date:

Models:

- E22-36-36GMX
- ☐ E22-36-48GMX
- ☐ E22-36-60GMX

- E22-36-45GMX
- ☐ E22-36-56GMX
- ☐ E22-36-72GMX



E22-36-48GMX Top View Shown with optional flange edge





Standard Features:

- · Stainless steel front and sides
- 11" (279mm) x 34" (834mm) heated cooking zone
- 3/4" (19mm) thick griddle plate.
- Six sizes available
- 208 or 240 Volts single or 3 phase, specify which is required
- Electronic thermostat up to 500°F (260°C)
- 4" (102mm) stainless steel sanitary legs

Optional Features:

- Stainless steel main back
- 1" (25mm) flange edge for easier drop in installation.

Specification:

Garland's E22-36X Series Teppan Yaki Electric Griddles come in 6 models. All units have 11" (279mm) x 34" (864mm) heated cooking zone, stainless steel front panels and sides. 208 or 240 Volts single or three phase, electronic thermostat. Standard with a flat straight griddle plate edge or optional 1" (25mm) flange.



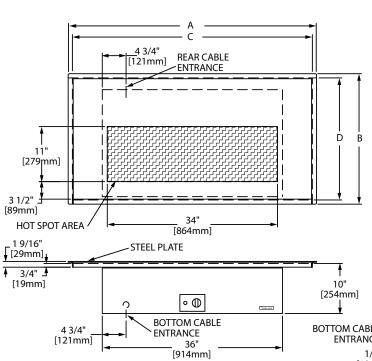
E22-36-48GMX Front View Shown with optional flange edge

Tota	l kW	kW Loading Per Phase					Nominal Amps Per Phase								
Loa	ding	RW Loading Fel Filase			Single	Phase Three Phase									
24014	2001/	240V			208V		2401/ 2001/	240V			208V				
240V	208V	X-Y	Y-Z	X-Z	X-Y	Y-Z	X-Z	240V	208V	Х	Υ	Z	Х	Υ	Z
6.7	6.7	3.35		3.35	3.35		3.35	27.92	32.21	24.22	13.96	13.96	27.95	16.11	16.11



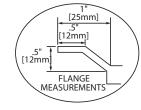


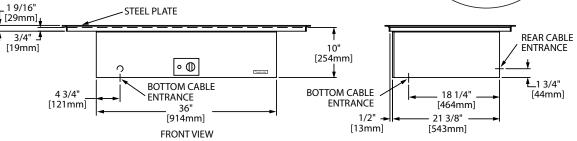
Model	Griddle Size	With Flange	Griddle Size	Shipping	
Model	Width (A)	Depth (B)	Width (C)	Depth (D)	Wt lb/kg
E22-36-36GMX	37-5/8" (957mm)	26-9/16" (675mm)	35-13/16" (910mm)	24-1/4" (616mm)	330/150
E22-36-45GMX	46-15/16" (1192mm)	28-1/4" (718mm)	45-1/8" (1146mm)	26-15/16" (685mm)	340/154
E22-36-48GMX	49-5/8" (1260mm)	26-9/16" (675mm)	47-13/16" (1215mm)	24-1/4" (616mm)	350/159
E22-36-56GMX	58-3/16" (1478mm)	28-1/4" (718mm)	56-3/8" (1432mm)	26-15/16" (685mm)	385/175
E22-36-60GMX	61-5/8" (1565mm)	26-9/16" (675mm)	59-13/16" (1520mm)	24-1/4" (616mm)	385/175
E22-36-72GMX	73-5/8" (1870mm)	26-9/16" (675mm)	71-13/16" (1824mm)	24-1/4" (616mm)	400/182

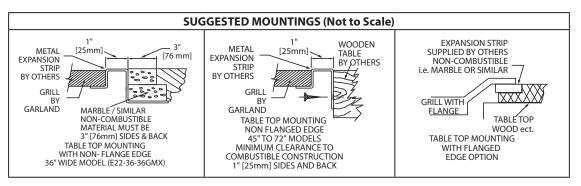


Body Side Minimum Installation Clearances: In(mm)				
Left & Right Sides	Rear	Type of Floor Base		
1/2" (12.5)	1/2" (12.5)	0" (0) from Combustible		

The E22-36-36GMX is for installation in noncombustible locations only. All others should be installed with the above minimum clearances from combustible material.







Garland products are not approved or Authorized for home or residential use, but are intended for commercial applications only. Garland will not provide service, warranty, maintenance or support of any kind other than in commercial applications.

Form# E22-36GMX Series (05/31/13)

