

"Inventor & World Leader in Food Processors"

All Metal Base and Continuous Feed Vegetable Prep Attachment





- Two deep feed openings.
- Magnetic safety switch with "on-off" push buttons
- For ease of use and safety, pusher has automatic restart.
- Attachments easily removed for cleaning.
- Attractive, compact design.
- Packed with two cutting blades as standard.
- Single phase, 1/2 H.P. motor, capacitor type, fancooled, 425 R.P.M.
- Stainless steel feed attachment with high impact plastic lead.
- One year warranty on parts and labor.

Prepare up to 600 servings in

2 1/2 hours or less

Vegetable prep attachment designed for **slicing**, **dicing**, **grating** and **julienne** on continuous basis. Accommodates 25 different processing plates.



Robot Coupe U.S.A., Inc. P.O. Box 16625 Jackson, MS 39236-6625 1-800-824-1646 • (601) 898-8411 FAX: (601) 898-9134 www.robotcoupeusa.com • e-mail: info@robotcoupeusa.com

SPECIFICATIONS ON REVERSE SIDE



"Inventor & World Leader in Food Processors"

CL30A

Specifications

STANDARD PACK: Includes all metal motor base unit, continuous feed vegetable attachment, one medium 5/64" (2mm) grating plate and one 5/32" (4mm) slicing plate.

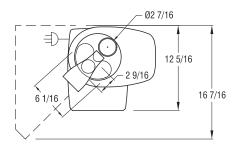
ELECTRICAL: 120V, 60 Hz, 7 Amps, single phase.

MOTOR: 1/2 H.P., capacitor type, fan-cooled, 425 R.P.M.

SWITCHING: Magnetic safety switch with "on-off" push buttons.

WEIGHT: 39 lbs. net, 40 lbs. approx. ship. wt.

OPTIONAL EQUIPMENT: 23 additional processing plates. Free-standing plate rack holds 9 processing plates.





Slicing Plates R210 - ⁵⁄₄" (2mm) R211 - ⁵⁄₂" (4mm) R270 - ¹⁄₄" (6.5mm) R291 - ¹⁄₂" (1mm) R292 - ¹⁄₈" (3mm) R293 - ³⁄₆" (5mm)

Waved slicing plate R212 - 1/16" (1.5mm)

Julienne Plates

R213 - $\frac{1}{4}$ " (6.5mm) **R214** - $\frac{5}{4}$ " (2mm) **R288** - $\frac{5}{2}$ " (4mm) **R296** - $\frac{5}{4}$ " $\times \frac{5}{2}$ " (2x4mm) **R297** - $\frac{5}{4}$ " $\times \frac{1}{4}$ " (2x6mm) **R298** - $\frac{5}{4}$ " $\times \frac{5}{6}$ " (2x8mm)

Grating Plates

R271 - ¹⁄₄⁴" (0.5mm) Hard Cheese **R208** - ¹⁄₁₆" (1.5mm) Fine **R209** - ⁵⁄₄" (2mm) Medium **R281** - ⁵⁄₂₂" (4mm) Medium Coarse **R280** - ¹⁄₄" (6.5mm) Coarse **R215** - ⁵⁄₆" (8mm) Extra Coarse

French Fry Plates

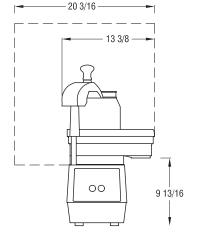
R272 - 5/16" × 5/16" (8x8mm) **R273** - 3/8" × 3/8" (10 x 10mm)

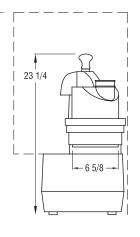
Dicing Plates

R269 - ⁵⁄₁₆" × ⁵⁄₁₆" (8x8mm) **R290** - ³⁄₈" × ³⁄₈" (10x10mm)

Pulping Plates

R294 - ¹/₆₄" (.7mm) Pulping **R295** - ¹/₂₂" (1mm) Pulping





29 1/4



Distributed by:

Robot Coupe U.S.A., Inc. P.O. Box 16625 Jackson, MS 39236-6625 1-800-824-1646 (601) 898-8411 FAX: (601) 898-9134 www.robotcoupeusa.com e-mail: info@robotcoupeusa.com

Robot Coupe reserves the right to change specifications. Call the factory for latest specifications and recommendations.© 2004 Robot Coupe U.S.A., Inc.Litho in U.S.A.232RCC-300-PT